

Base cases:

Eval

- Primitive values (numbers)
- Look up values bound to symbols

Recursive calls:

- Eval(operator, operands) of call expressions
- Apply(procedure, arguments)

Base cases:

Apply

• Built-in primitive procedures

Base cases:

Eval

- Primitive values (numbers)
- Look up values bound to symbols

Recursive calls:

- Eval(operator, operands) of call expressions
- Apply(procedure, arguments)

Base cases:

Apply

• Built-in primitive procedures

Base cases:

Eval

- Primitive values (numbers)
- Look up values bound to symbols

Recursive calls:

- Eval(operator, operands) of call expressions
- Apply(procedure, arguments)
- Eval(sub-expressions) of special forms

Base cases:

Apply

• Built-in primitive procedures

Base cases:

Eval

- Primitive values (numbers)
- Look up values bound to symbols

Recursive calls:

- Eval(operator, operands) of call expressions
- Apply(procedure, arguments)
- Eval(sub-expressions) of special forms

Base cases:

Apply

• Built-in primitive procedures

Recursive calls:

• Eval(body) of user-defined procedures

Base cases:

Eval

- Primitive values (numbers)
- Look up values bound to symbols

Recursive calls:

- Eval(operator, operands) of call expressions
- Apply(procedure, arguments)
- Eval(sub-expressions) of special forms

Base cases:

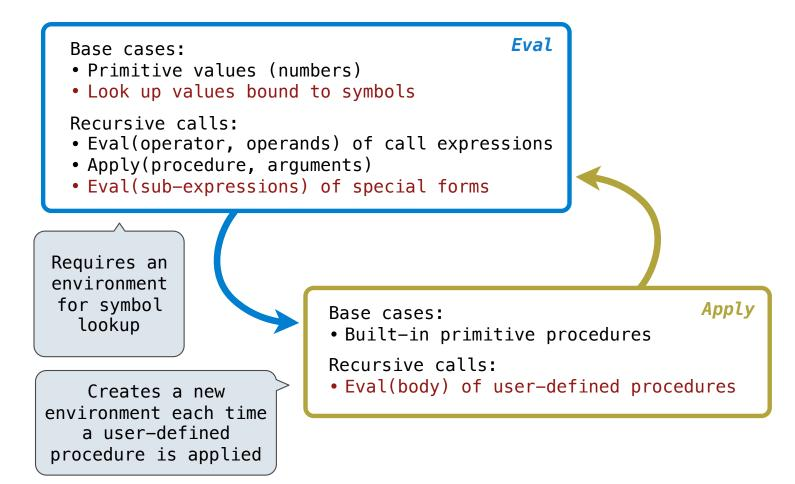
Apply

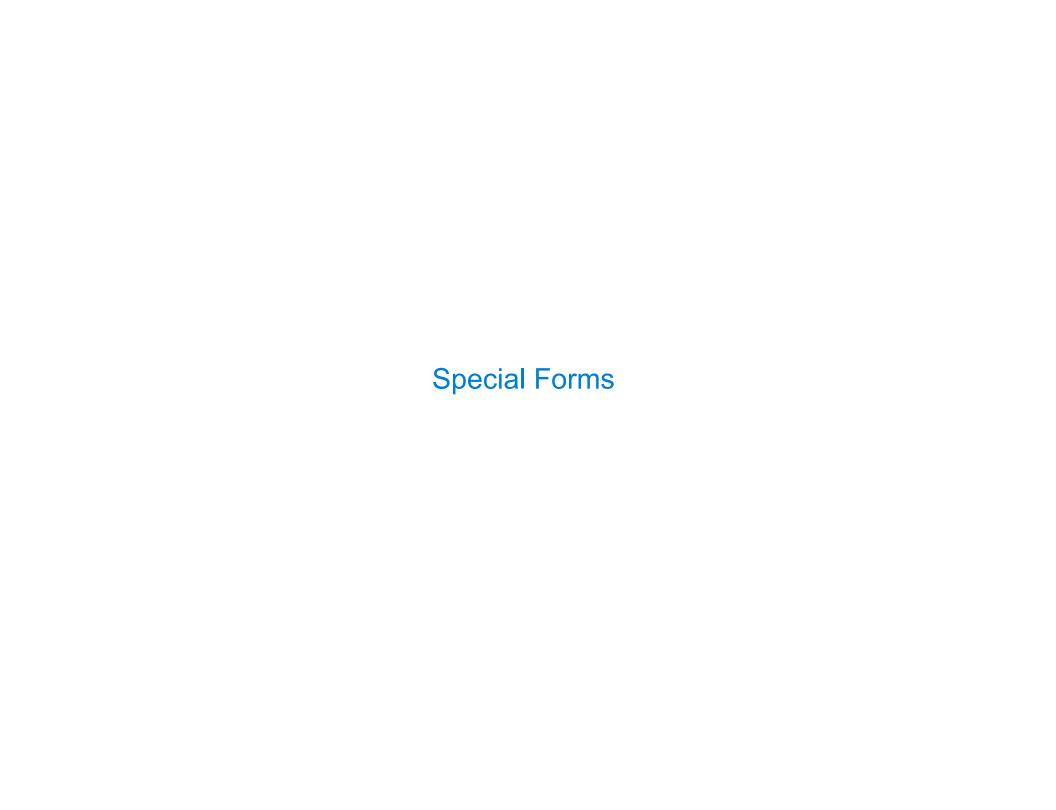
• Built-in primitive procedures

Recursive calls:

• Eval(body) of user-defined procedures

Eval Base cases: • Primitive values (numbers) • Look up values bound to symbols Recursive calls: • Eval(operator, operands) of call expressions • Apply(procedure, arguments) • Eval(sub-expressions) of special forms Requires an environment for symbol **Apply** Base cases: lookup • Built-in primitive procedures Recursive calls: • Eval(body) of user-defined procedures





The scheme_eval function choose behavior based on expression form:

The scheme_eval function choose behavior based on expression form:

Symbols are looked up in the current environment

The scheme_eval function choose behavior based on expression form:

- Symbols are looked up in the current environment
- Self-evaluating expressions are returned as values

The scheme_eval function choose behavior based on expression form:

- Symbols are looked up in the current environment
- Self-evaluating expressions are returned as values
- •All other legal expressions are represented as Scheme lists, called combinations

The scheme_eval function choose behavior based on expression form:

- Symbols are looked up in the current environment
- Self-evaluating expressions are returned as values
- All other legal expressions are represented as Scheme lists, called combinations

(if consequent> <alternative>)

The scheme_eval function choose behavior based on expression form:

- Symbols are looked up in the current environment
- Self-evaluating expressions are returned as values
- All other legal expressions are represented as Scheme lists, called combinations

```
(if  <consequent> <alternative>)
  (lambda (<formal-parameters>) <body>)
```

The scheme_eval function choose behavior based on expression form:

- Symbols are looked up in the current environment
- Self-evaluating expressions are returned as values
- All other legal expressions are represented as Scheme lists, called combinations

```
(if  <consequent> <alternative>)
  (lambda (<formal-parameters>) <body>)
    (define <name> <expression>)
```

The scheme_eval function choose behavior based on expression form:

- Symbols are looked up in the current environment
- Self-evaluating expressions are returned as values
- All other legal expressions are represented as Scheme lists, called combinations

```
(if <predicate> <consequent> <alternative>)
  (lambda (<formal-parameters>) <body>)
     (define <name> <expression>)
  (<operator> <operand 0> ... <operand k>)
```

The scheme_eval function choose behavior based on expression form:

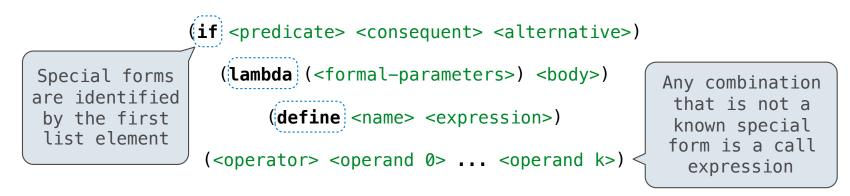
- Symbols are looked up in the current environment
- Self-evaluating expressions are returned as values
- All other legal expressions are represented as Scheme lists, called combinations

The scheme_eval function choose behavior based on expression form:

- Symbols are looked up in the current environment
- Self-evaluating expressions are returned as values
- All other legal expressions are represented as Scheme lists, called combinations

The scheme_eval function choose behavior based on expression form:

- Symbols are looked up in the current environment
- Self-evaluating expressions are returned as values
- All other legal expressions are represented as Scheme lists, called combinations



The scheme_eval function choose behavior based on expression form:

- Symbols are looked up in the current environment
- Self-evaluating expressions are returned as values
- All other legal expressions are represented as Scheme lists, called combinations

```
Special forms are identified by the first list element

(define <name> <expression>)

(coperator> <operand 0> ... <operand k>)

(define (demo s) (if (null? s) '(3) (cons (car s) (demo (cdr s))) ))
```

The scheme_eval function choose behavior based on expression form:

- Symbols are looked up in the current environment
- Self-evaluating expressions are returned as values
- All other legal expressions are represented as Scheme lists, called combinations

```
Special forms are identified by the first list element

(define <name> <expression>)

(define (demo s) (if (null? s) '(3) (cons (car s) (demo (cdr s)))))

(demo (list 1 2))
```

U



Logical Special Forms

Logical Special Forms

Logical forms may only evaluate some sub-expressions

```
Logical forms may only evaluate some sub-expressions
```

• If expression: (if f <consequent> <alternative>)

```
Logical forms may only evaluate some sub-expressions
```

```
• If expression: (if f <consequent> <alternative>)
```

• And and or: (and <e1> ... <en>), (or <e1> ... <en>)

Logical forms may only evaluate some sub-expressions

```
• If expression: (if f <consequent> <alternative>)
```

```
• And and or: (and <e1> ... <en>), (or <e1> ... <en>)
```

• Cond expression: (cond (<p1> <e1>) ... (<pn> <en>) (else <e>))

Logical forms may only evaluate some sub-expressions

```
• If expression: (if ferodicate <consequent</pre> <alternative</pre>)
```

```
• And and or: (and <e1> ... <en>), (or <e1> ... <en>)
```

• Cond expression: (cond (<p1> <e1>) ... (<pn> <en>) (else <e>))

The value of an if expression is the value of a sub-expression:

Logical forms may only evaluate some sub-expressions

```
• If expression: (if ferodicate <consequent</pre> <alternative</pre>)
```

```
• And and or: (and <e1> ... <en>), (or <e1> ... <en>)
```

• Cond expression: (cond (<p1> <e1>) ... (<pn> <en>) (else <e>))

The value of an if expression is the value of a sub-expression:

• Evaluate the predicate

Logical forms may only evaluate some sub-expressions

```
• If expression: (if f consequent <alternative</pre>)
```

- And and or: (and <e1> ... <en>), (or <e1> ... <en>)
- Cond expression: (cond (<p1> <e1>) ... (<pn> <en>) (else <e>))

The value of an if expression is the value of a sub-expression:

- Evaluate the predicate
- Choose a sub-expression: <consequent> or <alternative>

Logical forms may only evaluate some sub-expressions

```
• If expression: (if f consequent <alternative</pre>)
```

```
• And and or: (and <e1> ... <en>), (or <e1> ... <en>)
```

• Cond expression: (cond (<p1> <e1>) ... (<pn> <en>) (else <e>))

The value of an if expression is the value of a sub-expression:

- Evaluate the predicate
- Choose a sub-expression: <consequent> or <alternative>
- Evaluate that sub-expression to get the value of the whole expression

Logical forms may only evaluate some sub-expressions

```
• If expression: (if f <consequent> <alternative>)
```

```
• And and or: (and <e1> ... <en>), (or <e1> ... <en>)
```

• Cond expression: (cond (<p1> <e1>) ... (<pn> <en>) (else <e>))

The value of an if expression is the value of a sub-expression:

- Evaluate the predicate
- Choose a sub-expression: <consequent> or <alternative>
- Evaluate that sub-expression to get the value of the whole expression

do_if_form

Logical forms may only evaluate some sub-expressions

```
• If expression: (if f consequent <alternative</pre>)
```

```
• And and or: (and <e1> ... <en>), (or <e1> ... <en>)
```


• Cond expression: (cond (<p1> <e1>) ... (<pn> <en>) (else <e>))

The value of an if expression is the value of a sub-expression:

- Evaluate the predicate
- Choose a sub-expression: <consequent> or <alternative>
- Evaluate that sub-expression to get the value of the whole expression

do_if_form

(Demo)



The quote special form evaluates to the quoted expression, which is not evaluated

The quote special form evaluates to the quoted expression, which is not evaluated

(quote <expression>)

The quote special form evaluates to the quoted expression, which is not evaluated

(quote <expression>) (quote (+ 1 2)) evaluates to the three-element Scheme list (+ 1 2)

The quote special form evaluates to the quoted expression, which is not evaluated

The <expression> itself is the value of the whole quote expression

The quote special form evaluates to the quoted expression, which is not evaluated

The <expression> itself is the value of the whole quote expression

'<expression> is shorthand for (quote <expression>)

The quote special form evaluates to the quoted expression, which is not evaluated

The <expression> itself is the value of the whole quote expression

'<expression> is shorthand for (quote <expression>)

(quote (1 2)) is equivalent to '(1 2)

The quote special form evaluates to the quoted expression, which is not evaluated

The <expression> itself is the value of the whole quote expression

'<expression> is shorthand for (quote <expression>)

(quote (1 2)) is equivalent to '(1 2)

The scheme_read parser converts shorthand ' to a combination that starts with quote

The quote special form evaluates to the quoted expression, which is not evaluated

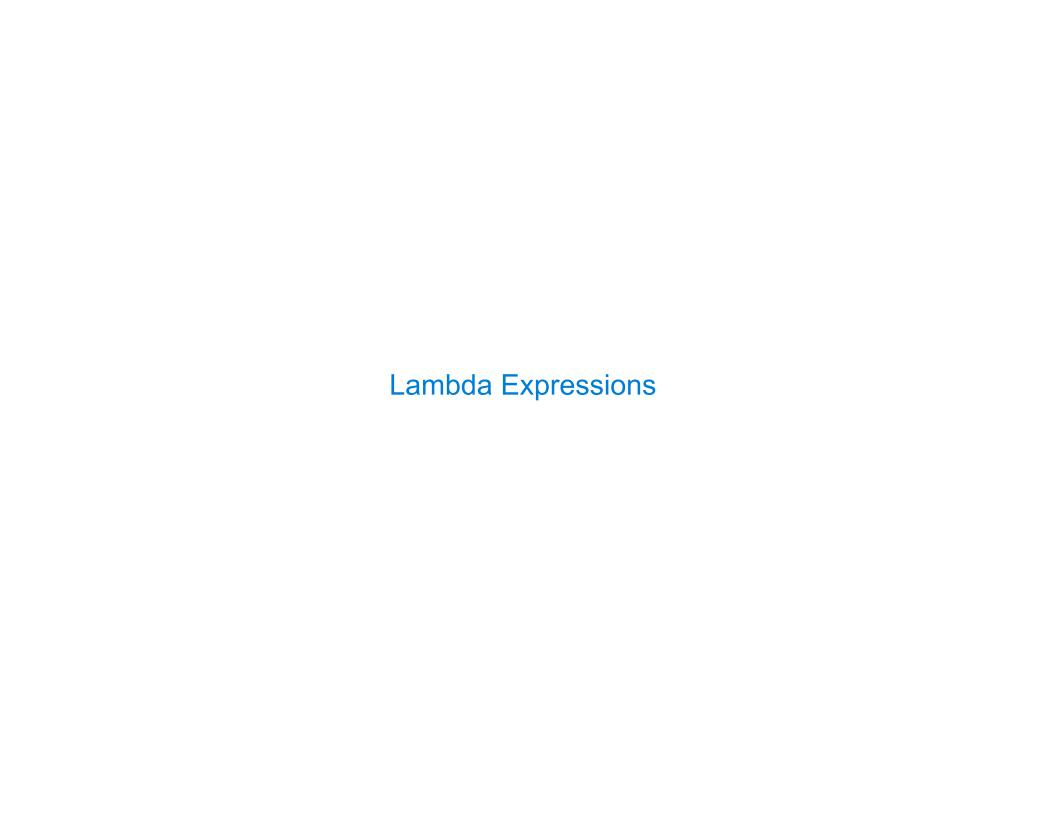
The <expression> itself is the value of the whole quote expression

'<expression> is shorthand for (quote <expression>)

(quote (1 2)) is equivalent to '(1 2)

The scheme_read parser converts shorthand ' to a combination that starts with quote

(Demo)



Lambda expressions evaluate to user-defined procedures

Lambda expressions evaluate to user-defined procedures

(lambda (<formal-parameters>) <body>)

Lambda expressions evaluate to user-defined procedures

```
(lambda (<formal-parameters>) <body>)
(lambda (x) (* x x))
```

```
Lambda expressions evaluate to user-defined procedures
```

```
(lambda (<formal-parameters>) <body>)
(lambda (x) (* x x))
```

```
class LambdaProcedure:
```

```
Lambda expressions evaluate to user-defined procedures
```

```
(lambda (<formal-parameters>) <body>)
(lambda (x) (* x x))
```

```
class LambdaProcedure:
```

A frame represents an environment by having a parent frame

A frame represents an environment by having a parent frame

Frames are Python instances with methods lookup and define

A frame represents an environment by having a parent frame

Frames are Python instances with methods lookup and define

In Project 4, Frames do not hold return values

A frame represents an environment by having a parent frame

Frames are Python instances with methods lookup and define

In Project 4, Frames do not hold return values

g: Global frame

y 3
z 5

A frame represents an environment by having a parent frame

Frames are Python instances with methods lookup and define

In Project 4, Frames do not hold return values

A frame represents an environment by having a parent frame

Frames are Python instances with methods lookup and define

In Project 4, Frames do not hold return values

(Demo)



Define binds a symbol to a value in the first frame of the current environment.

Define binds a symbol to a value in the first frame of the current environment.

(define <name> <expression>)

Define binds a symbol to a value in the first frame of the current environment.

```
(define <name> <expression>)
```

1. Evaluate the <expression>

Define binds a symbol to a value in the first frame of the current environment.

```
(define <name> <expression>)
```

- 1. Evaluate the <expression>
- 2. Bind <name> to its value in the current frame

Define binds a symbol to a value in the first frame of the current environment.

```
(define <name> <expression>)
```

- 1. Evaluate the <expression>
- 2. Bind <name> to its value in the current frame

```
(define \times (+ 1 2))
```

Define binds a symbol to a value in the first frame of the current environment.

```
(define <name> <expression>)
```

- 1. Evaluate the <expression>
- 2. Bind <name> to its value in the current frame

```
(define x (+ 1 2))
```

Procedure definition is shorthand of define with a lambda expression

Define binds a symbol to a value in the first frame of the current environment.

```
(define <name> <expression>)
```

- 1. Evaluate the <expression>
- 2. Bind <name> to its value in the current frame

```
(define \times (+ 1 2))
```

Procedure definition is shorthand of define with a lambda expression

```
(define (<name> <formal parameters>) <body>)
```

Define binds a symbol to a value in the first frame of the current environment.

```
(define <name> <expression>)
```

- 1. Evaluate the <expression>
- 2. Bind <name> to its value in the current frame

```
(define \times (+ 1 2))
```

Procedure definition is shorthand of define with a lambda expression

```
(define (<name> <formal parameters>) <body>)
(define <name> (lambda (<formal parameters>) <body>))
```

Applying User-Defined Procedures	
	16

To apply a user-defined procedure, create a new frame in which formal parameters are bound to argument values, whose parent is the **env** attribute of the procedure

To apply a user-defined procedure, create a new frame in which formal parameters are bound to argument values, whose parent is the **env** attribute of the procedure

To apply a user-defined procedure, create a new frame in which formal parameters are bound to argument values, whose parent is the **env** attribute of the procedure

```
(define (demo s) (if (null? s) '(3) (cons (car s) (demo (cdr s)))))
```

To apply a user-defined procedure, create a new frame in which formal parameters are bound to argument values, whose parent is the **env** attribute of the procedure

```
(define (demo s) (if (null? s) '(3) (cons (car s) (demo (cdr s)))))
```

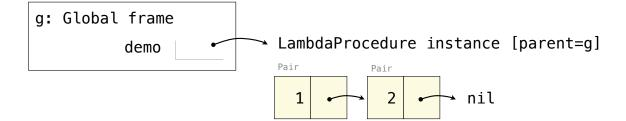


To apply a user-defined procedure, create a new frame in which formal parameters are bound to argument values, whose parent is the **env** attribute of the procedure



To apply a user-defined procedure, create a new frame in which formal parameters are bound to argument values, whose parent is the **env** attribute of the procedure

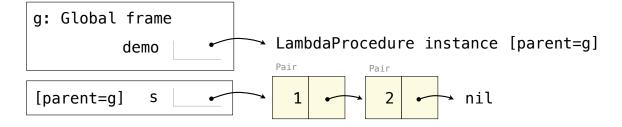
Evaluate the body of the procedure in the environment that starts with this new frame



16

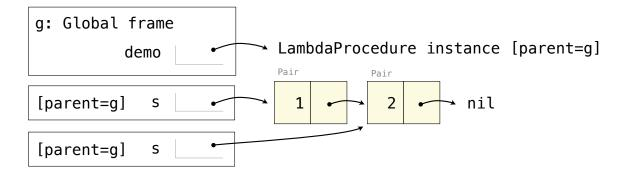
To apply a user-defined procedure, create a new frame in which formal parameters are bound to argument values, whose parent is the **env** attribute of the procedure

Evaluate the body of the procedure in the environment that starts with this new frame

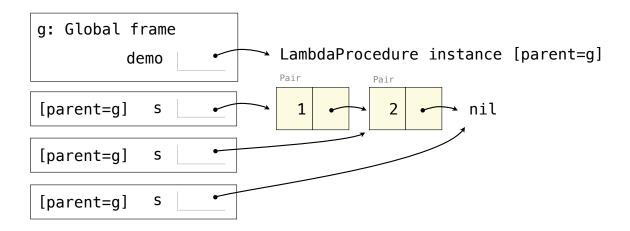


16

To apply a user-defined procedure, create a new frame in which formal parameters are bound to argument values, whose parent is the **env** attribute of the procedure



To apply a user-defined procedure, create a new frame in which formal parameters are bound to argument values, whose parent is the **env** attribute of the procedure



Eval/Apply in Lisp 1.5

```
apply[fn;x;a] =
      [atom[fn] \rightarrow [eq[fn;CAR] \rightarrow caar[x];
                    eq[fn;CDR] - cdar[x];
                    eq[fn;CONS] \rightarrow cons[car[x];cadr[x]];
                    eq[fn;ATOM] \rightarrow atom[car[x]];
                    eq[fn; EQ] \rightarrow eq[car[x]; cadr[x]];
                    T \rightarrow apply[eval[fn;a];x;a]];
      eq[car[fn]; LAMBDA] \rightarrow eval[caddr[fn]; pairlis[cadr[fn]; x; a]];
      eq[car[fn]; LABEL] \rightarrow apply[caddr[fn]; x; cons[cons[cadr[fn];
                                                    caddr[fn]];a]]]
eval[e;a] = [atom[e] - cdr[assoc[e;a]];
      atom[car[e]]-
                 [eq[car[e],QUOTE] - cadr[e];
                eq[car[e];COND] - evcon[cdr[e];a];
                 T - apply[car[e];evlis[cdr[e];a];a]];
     T - apply[car[e];evlis[cdr[e];a];a]]
```